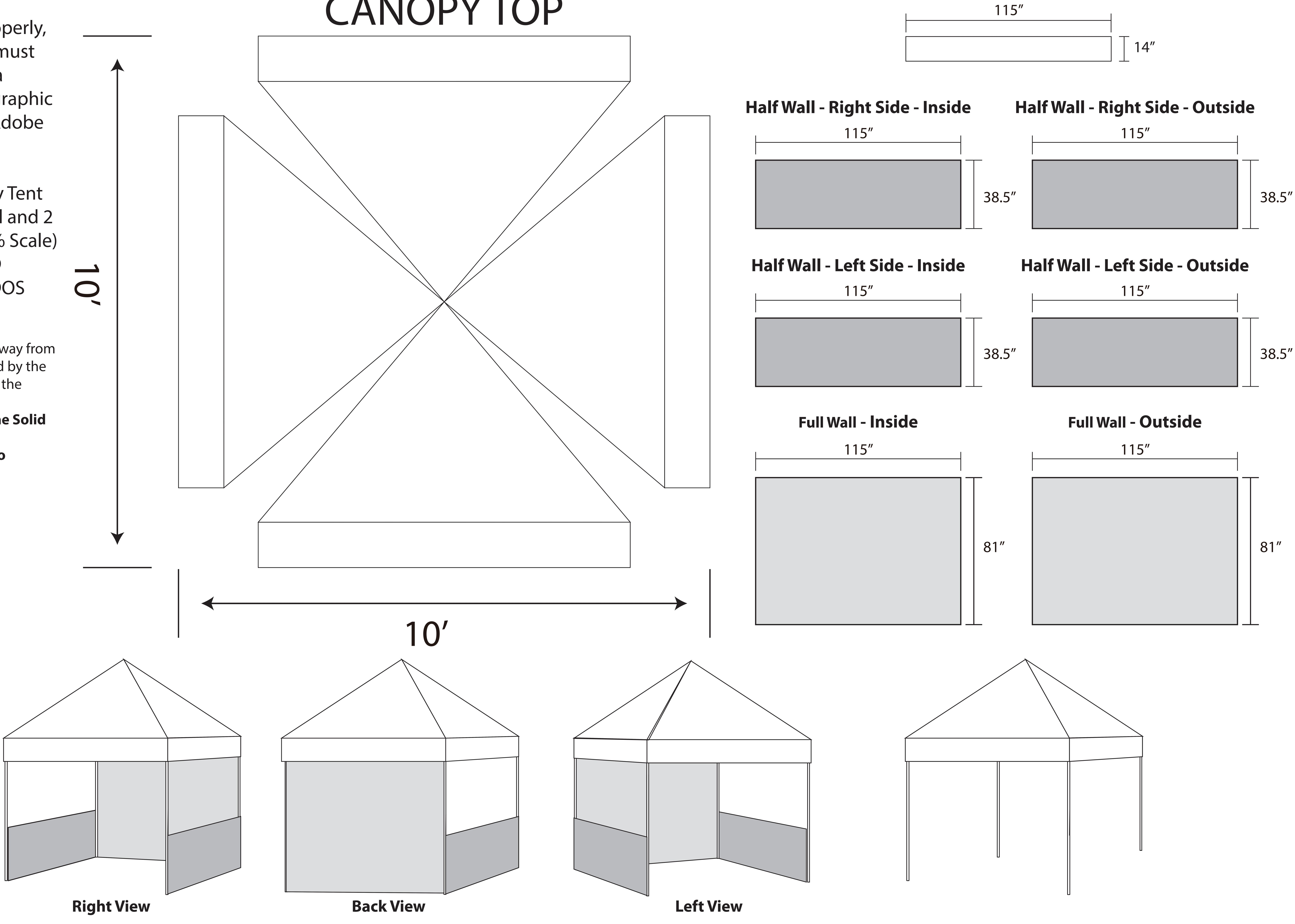
To be used properly, this template must be opened in a vector based graphic program like Adobe Illustrator.

10'x10' Canopy Tent with 1 Full Wall and 2 Half Walls (30% Scale) CPT-3003T1KD CPT-3003T1KDOS

Notes:

- Keep all artwork away from the edge (reflected by the red dotted line) of the template
- Use ONLY Pantone Solid **Coated colors**
- Convert all text to outlines

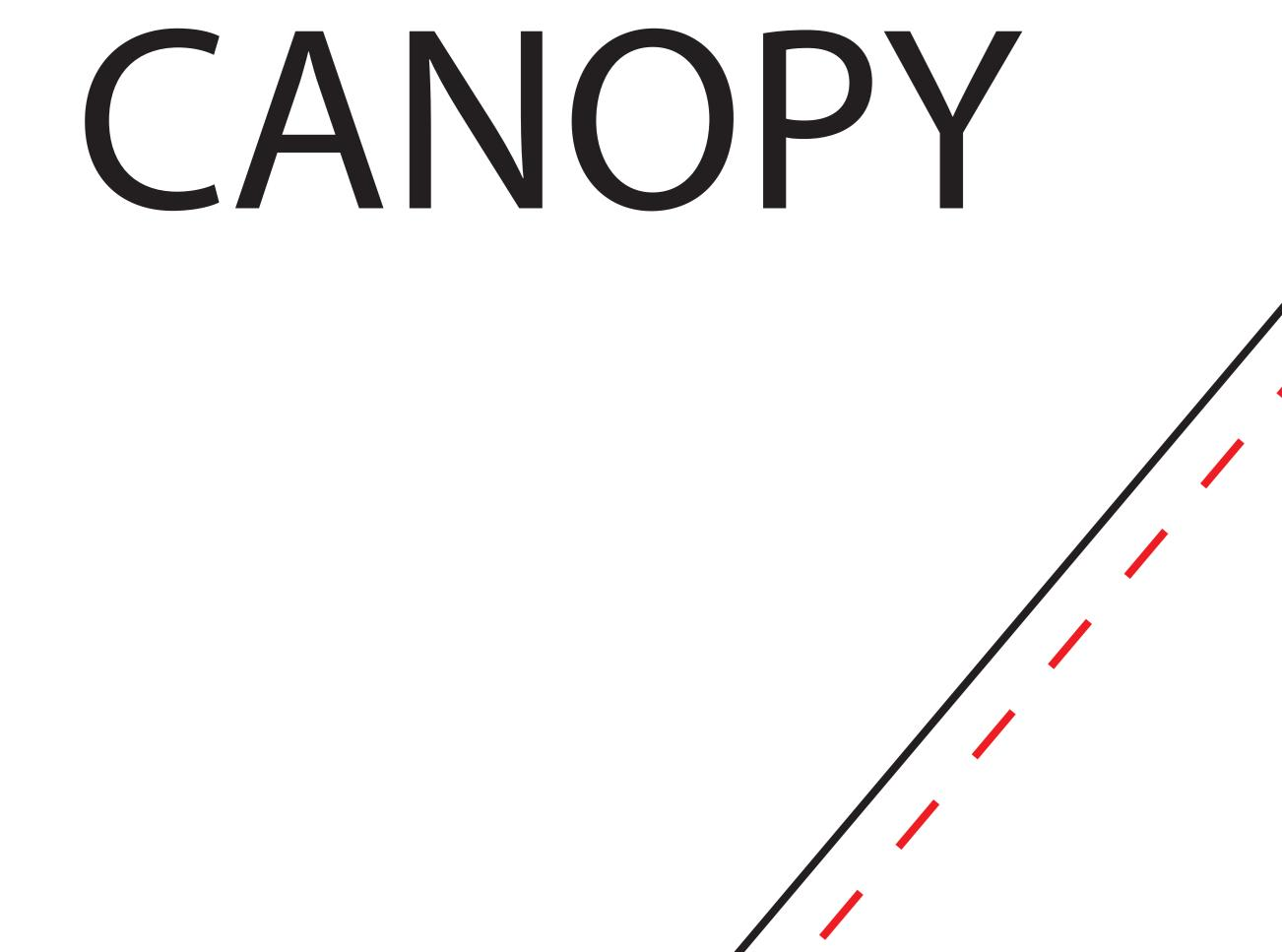


CANOPY TOP

Valance


To be used properly, this template must be opened in a vector based graphic program like Adobe Illustrator. 10'x10' Canopy Tent with 3 Full Walls (70% Scale) CPT-3003T1KD CPT-3003T1KDOS Notes: - Keep all artwork away from the edge (reflected by the red dotted line) of the template - Please use caution when artwork is close to seam lines (reflected by the green dotted line) - Use ONLY Pantone Solid Coated colors - Convert all text to outlines





Imprint Area (66.5"h x 112"w)

Imprint Area (13"h x 113"w)



Seam line

HALF WALL -RIGHT

38.5"

SIDE inside To be used properly, this template must be opened in a vector based graphic program like Adobe Illustrator.


10'x10' Canopy Tent with 1 Full Wall and 2 Half Walls (70% Scale) CPT-3003T1KD CPT-3003T1KDOS

Notes: - Keep all artwork away from the edge (reflected by the red dotted line) of the template - Please use caution when artwork is close to seam lines (reflected by the green dotted line) - **Use ONLY Pantone Solid Coated colors**

Imprint Area (35"h x 112"w)

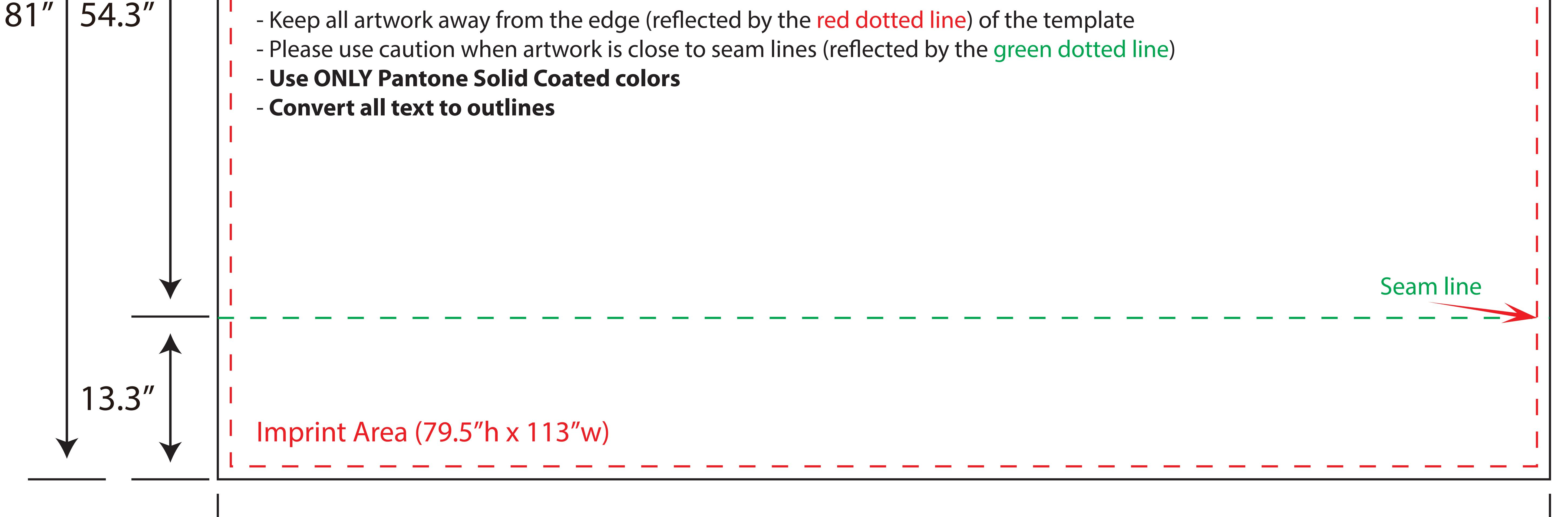
HALF WALL -RIGHT SIDE outside

HALF WALL -	
LEFT SIDE -	
inside	
	l Imprint Area (35"h x 112"w)




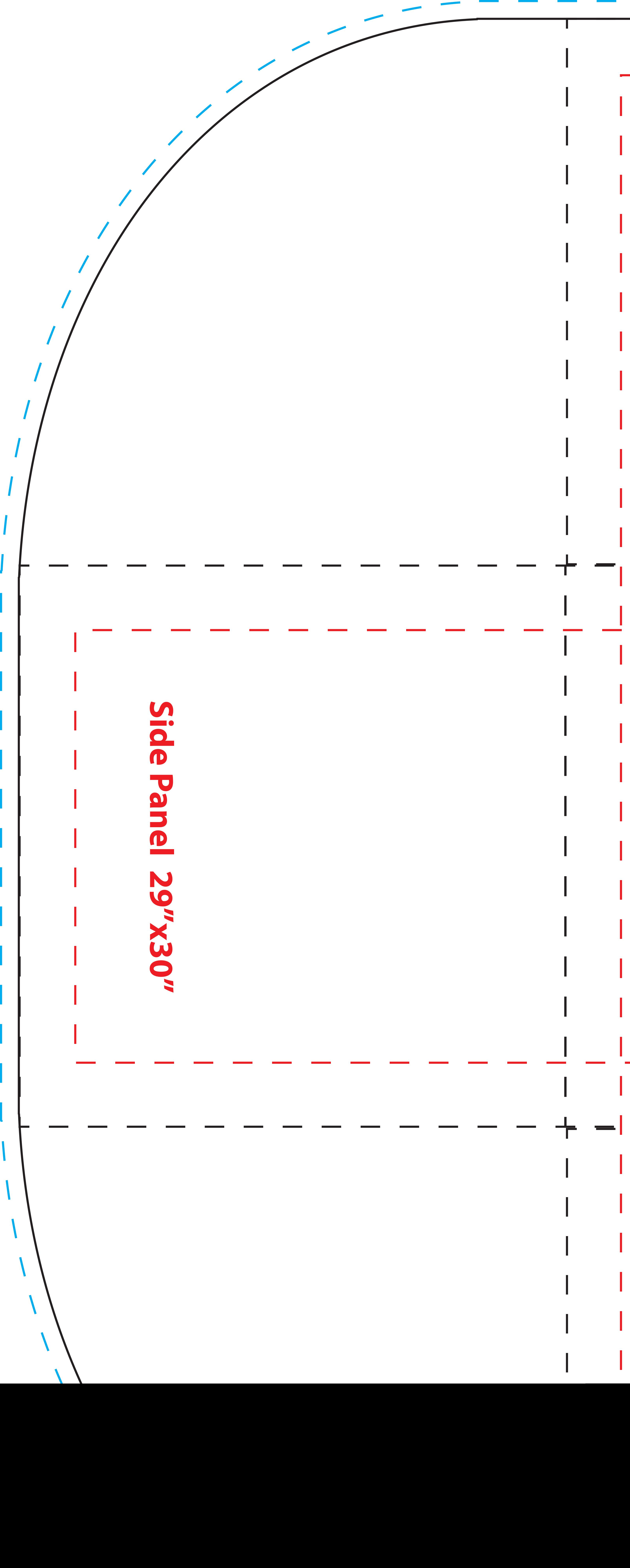
FULL WALL - inside

	13.3″	
		Seam line
		To be used properly, this template must be opened in a vector based graphic program like Adobe Illustrator.
		10′x10′ Canopy Tent with 1 Full Wall and 2 Half Walls(45% Scale) CPT-3003T1KD CPT-3003T1KDOS
//	5Λ 3″	Notes:



FULL WALL - outside



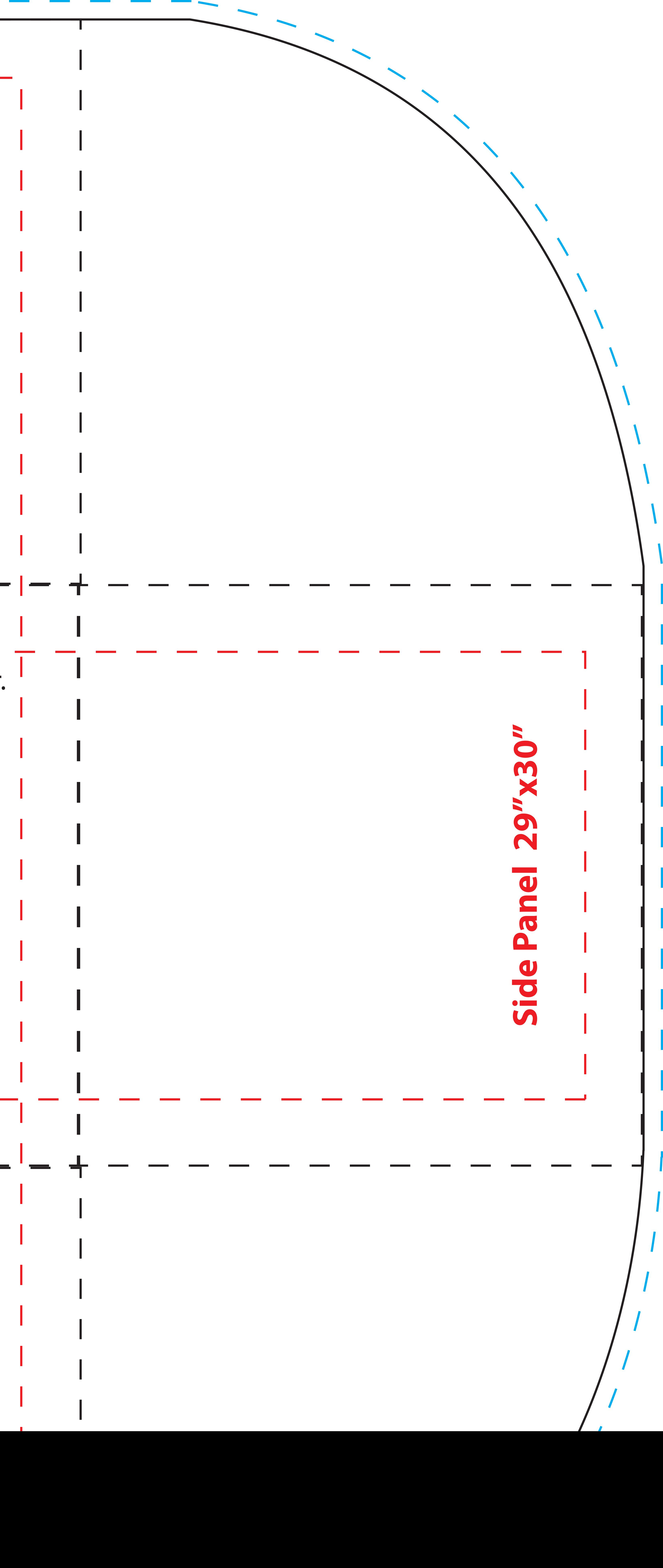


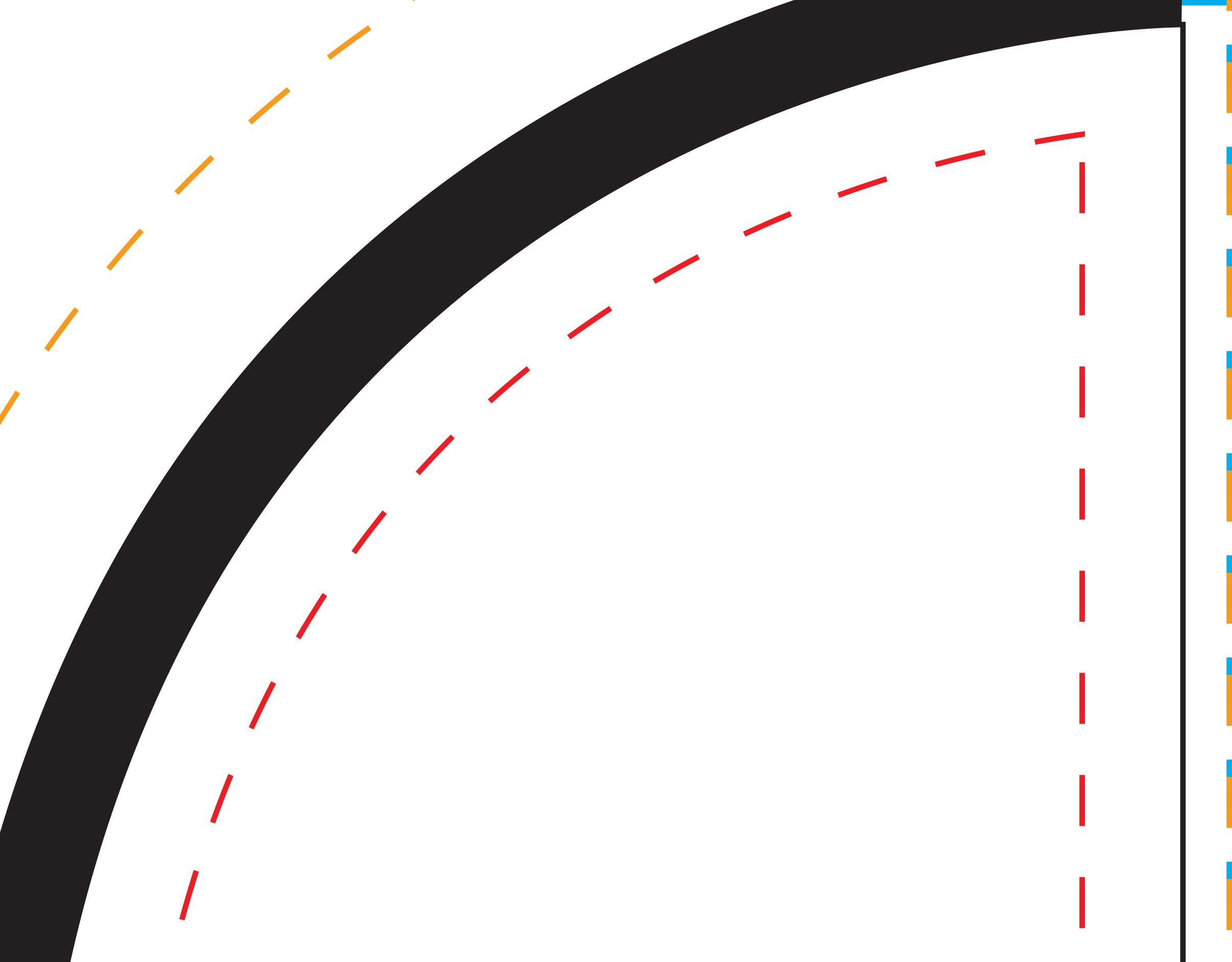
Back Panel 72"x29"

To be used properly, this template must be opened in a vector based graphic program like Adobe Illustrator. 6'Throw Table Cover Template (100% Scale) DTC-6F DTC-6FOS DTC-6FKP DTC-6FKPR Imprint Area: 124"W x 82"H Notes: Keep all artwork away from the edge (reflected by the red dotted line) of the template Any artwork that is intended to run off the edge requires bleed past the edge (reflected by the blue dotted line) - Use ONLY Pantone Solid Coated colors

- Convert all text to outlines

Top Panel 72"x30"





To be used properly, this template must be opened in a vector based graphic program like Adobe Illustrator.

6' Portable Half Drop Banner Template (100% Scale) PHB-6 PHB-6OS

Imprint Area: 19.75" x 69.25"

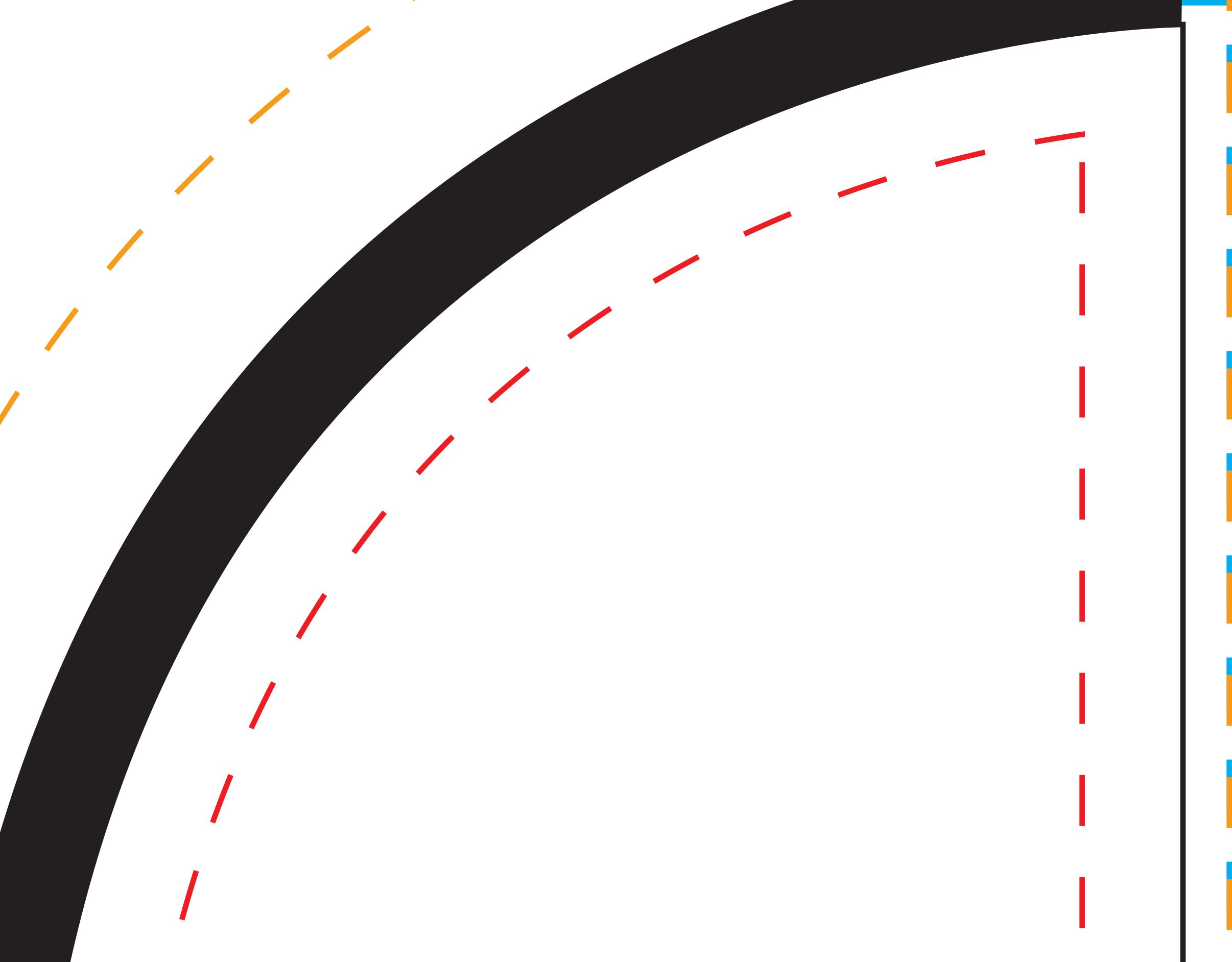
Notes:

- Keep all artwork away from the edge (reflected by the red dotted line) of the template
- Any artwork that is intended to run off the edge requires bleed past the edge (reflected by the blue dotted line)
- The Pole Sleeve is black by default, the background color(s)/image(s) can be used but will carry an additional charge and requires additional bleed (reflected by the orange dotted line)
- Use ONLY Pantone Solid Coated colors
- Convert all text to outlines

Imprint Area

Bleed Area





To be used properly, this template must be opened in a vector based graphic program like Adobe Illustrator.

6' Portable Half Drop Banner Template (100% Scale) PHB-6 PHB-6OS

Imprint Area: 19.75" x 69.25"

Notes:

- Keep all artwork away from the edge (reflected by the red dotted line) of the template
- Any artwork that is intended to run off the edge requires bleed past the edge (reflected by the blue dotted line)
- The Pole Sleeve is black by default, the background color(s)/image(s) can be used but will carry an additional charge and requires additional bleed (reflected by the orange dotted line)
- Use ONLY Pantone Solid Coated colors
- Convert all text to outlines

Imprint Area

Bleed Area

