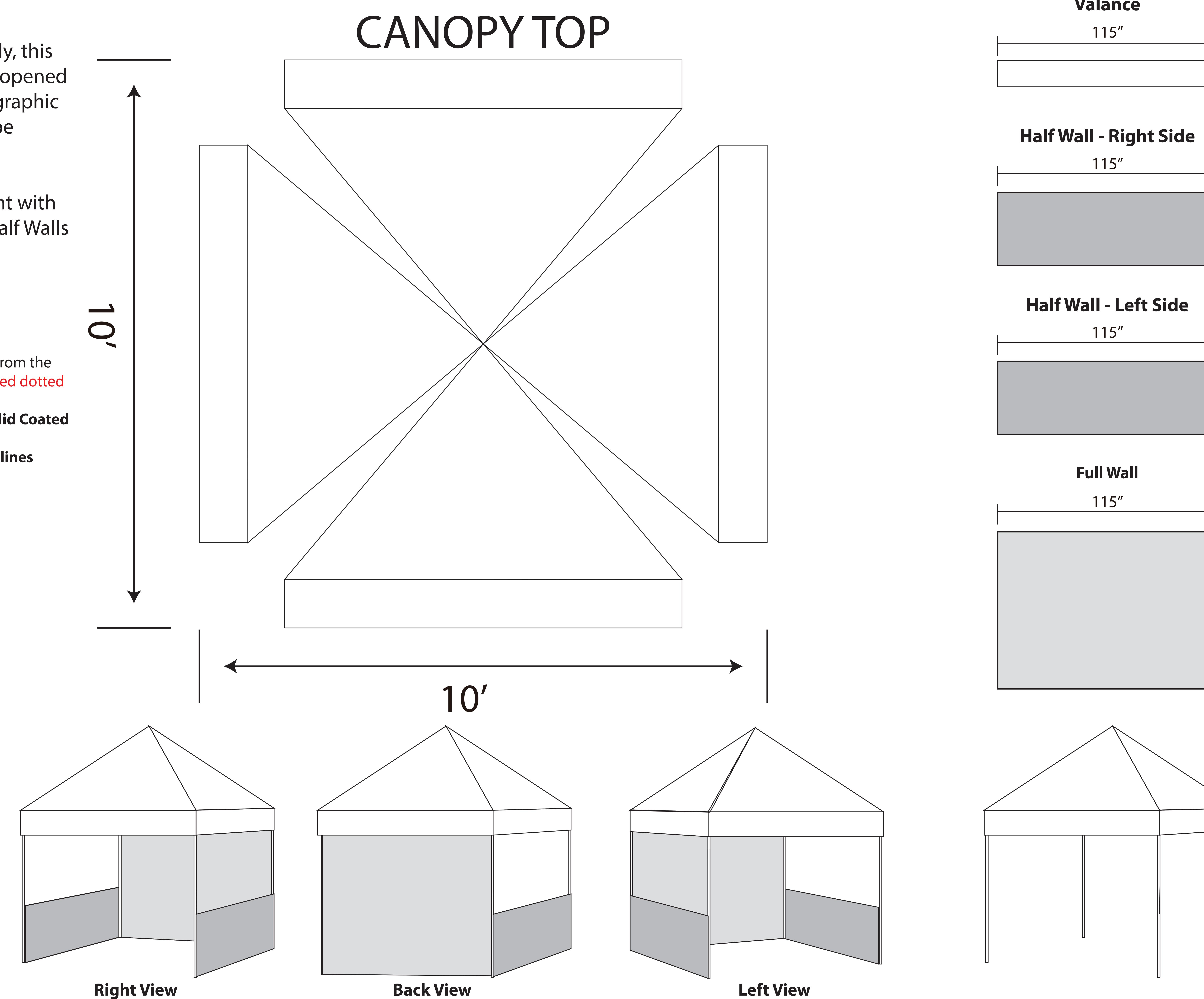
To be used properly, this template must be opened in a vector based graphic program like Adobe Illustrator.

10'x10' Canopy Tent with 1 Full Wall and 2 Half Walls (30% Scale) CPT-3003T1K CPT-3003T1KOS


Notes:


- Keep all artwork away from the edge (reflected by the red dotted line) of the template
- Use ONLY Pantone Solid Coated colors
- Convert all text to outlines




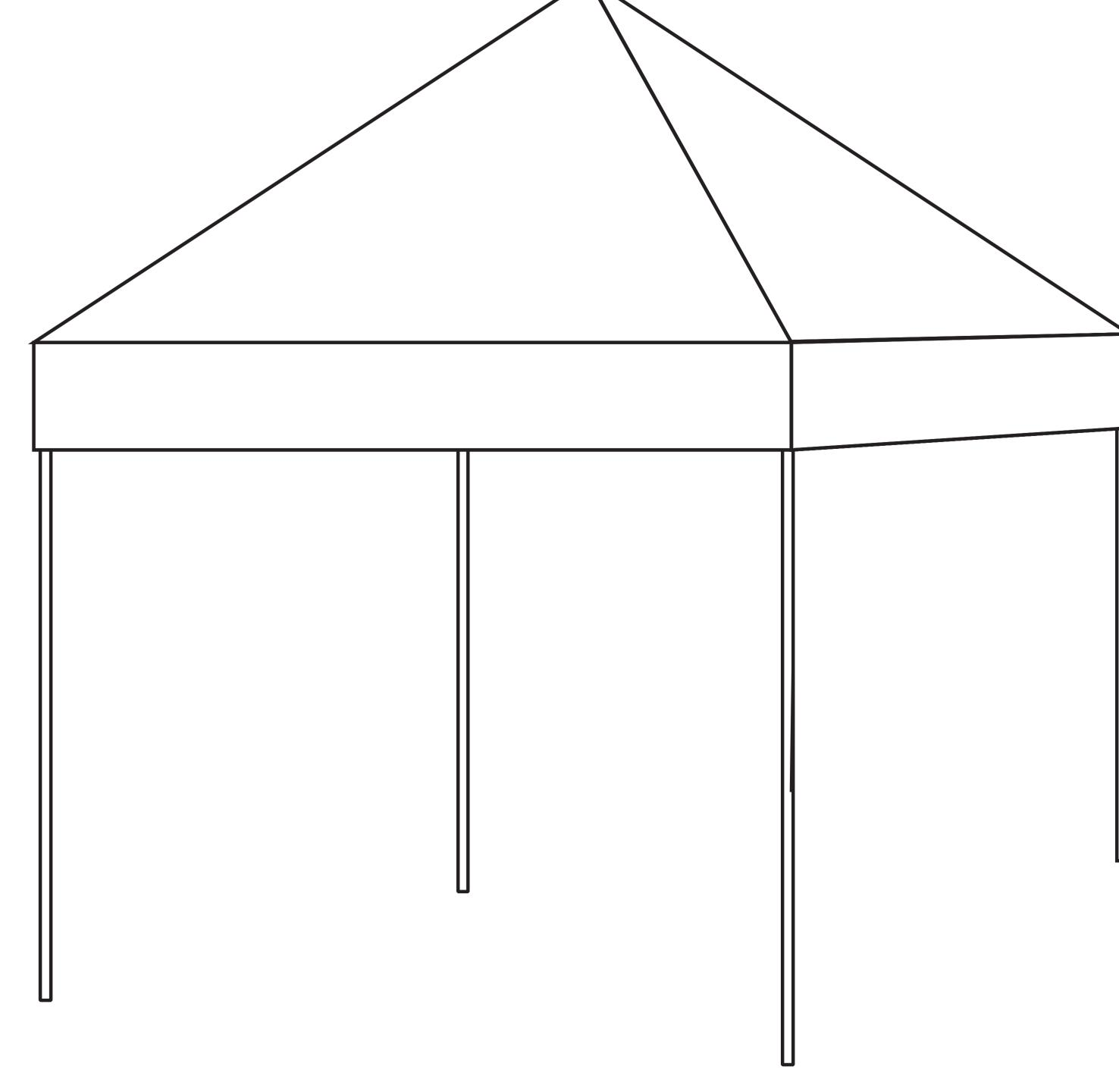


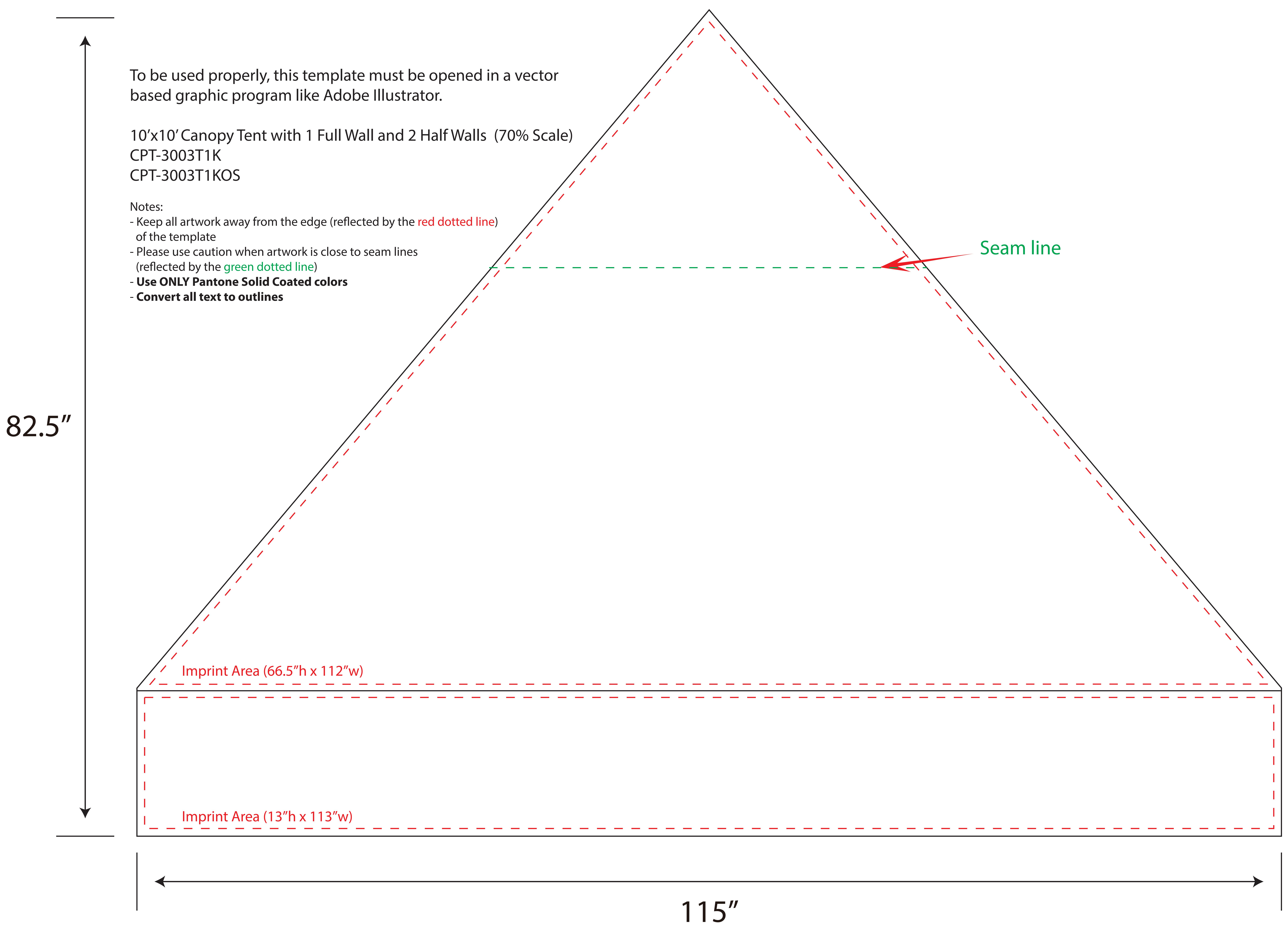












HALF WALL -RIGHT SIDE

38.5"

To be used properly, this template must be opened in a vector based graphic program like Adobe Illustrator.

10'x10' Canopy Tent with 1 Full Wall and 2 Half Walls (70% Scale)

CPT-3003T1K

CPT-3003T1KOS

Notes:

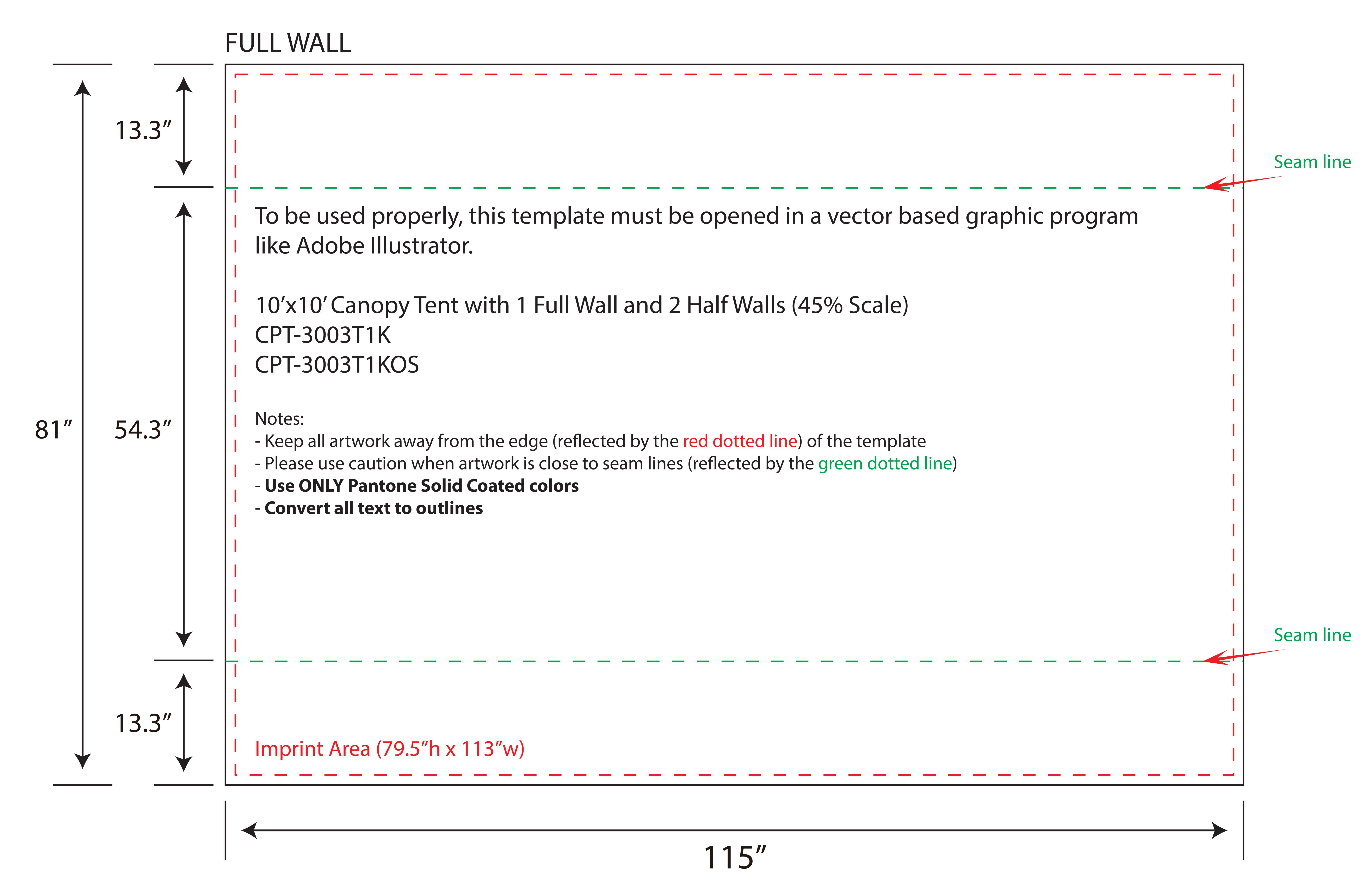
- Keep all artwork away from the edge (reflected by the red dotted line) of the template
- Please use caution when artwork is close to seam lines (reflected by the green dotted line)
- Use ONLY Pantone Solid Coated colors
 Convert all text to outlines

Imprint Area (35"h x 112"w)

115'

HALF WALL -LEFT SIDE

Imprint Area (35"h x 112"w)



To be used properly, this template must be opened in a vector based graphic program like Adobe Illustrator.

6' Portable Half Drop Banner Template (100% Scale) PHB-6

PHB-6KC Imprint Area: 19.75" x 69.25"

Notes:

- Keep all artwork away from the edge (reflected by the red dotted line) of the template
- Any artwork that is intended to run off the edge requires bleed past the edge (reflected by the blue dotted line)
- -The Pole Sleeve is black by default, the background color(s)/image(s) can be used but will carry an additional charge and requires additional bleed (reflected by the orange dotted line)
- Use ONLY Pantone Solid Coated colors
- Convert all text to outlines

Imprint Area

To be used properly, this template must be opened in a vector based graphic program like Adobe Illustrator.

6' Portable Half Drop Banner Template (100% Scale) PHB-6

Imprint Area: 19.75" x 69.25"

Notes:

PHB-6KC

- Keep all artwork away from the edge (reflected by the red dotted line) of the template
- Any artwork that is intended to run off the edge requires bleed past the edge (reflected by the blue dotted line)
- -The Pole Sleeve is black by default, the background color(s)/image(s) can be used but will carry an additional charge and requires additional bleed (reflected by the orange dotted line)
- Use ONLY Pantone Solid Coated colors
- Convert all text to outlines

Imprint Area