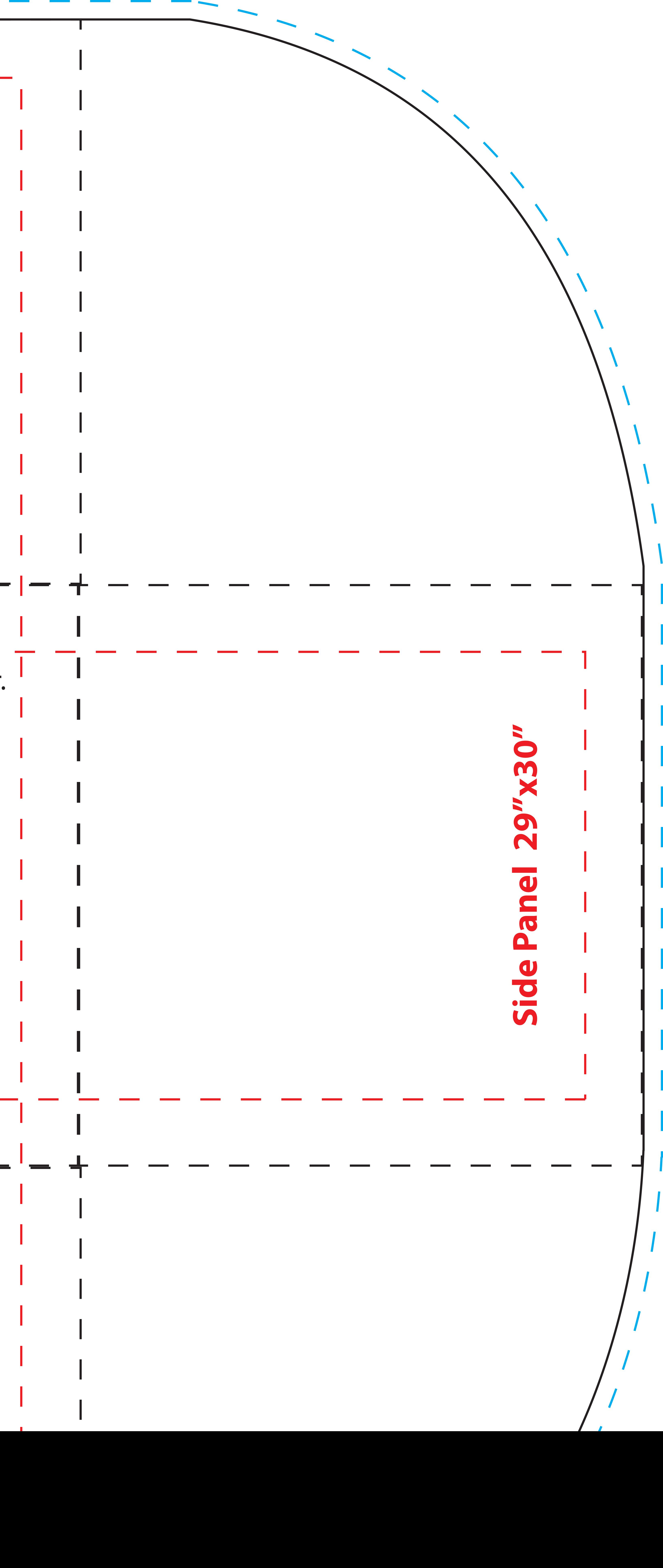


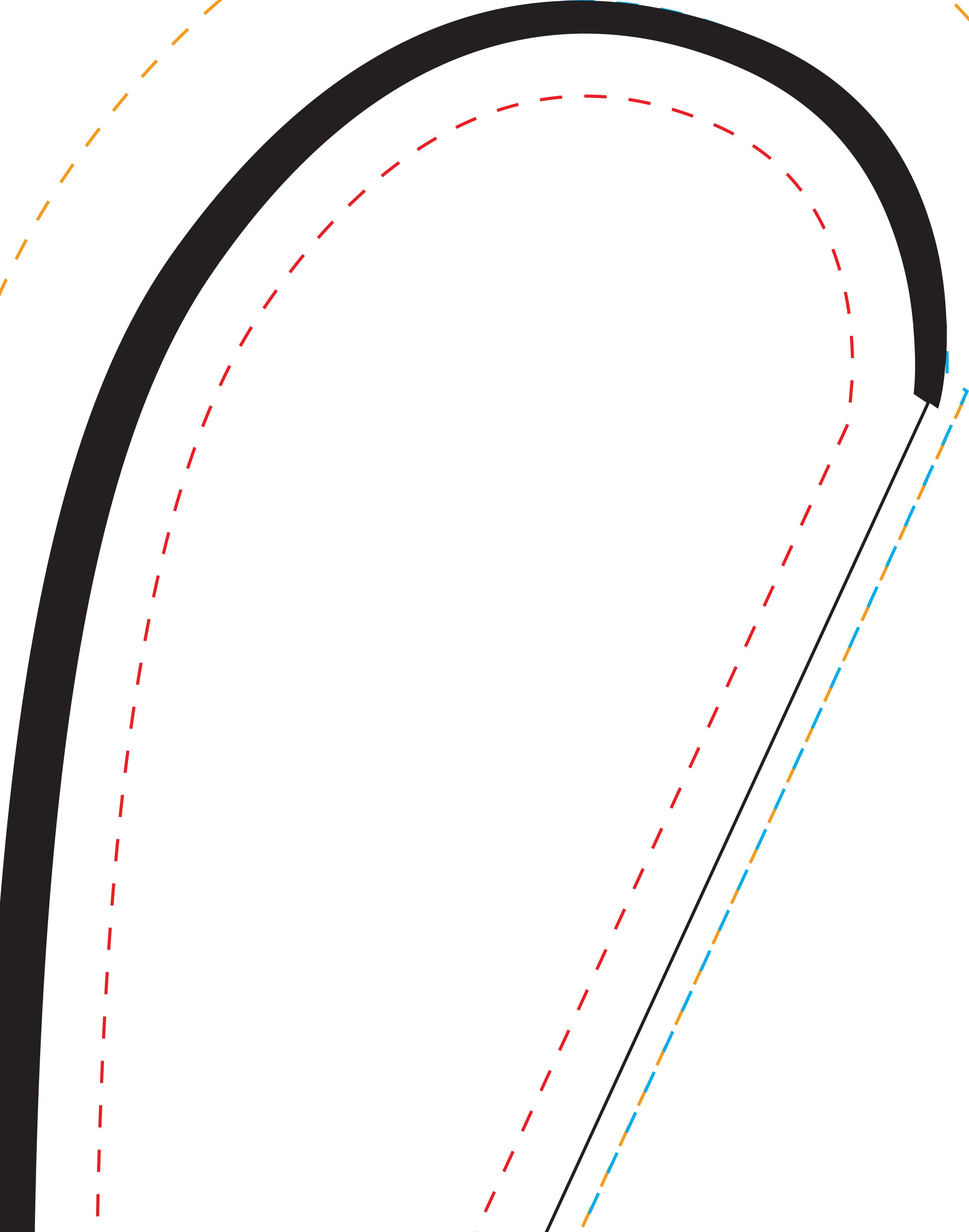
Back Panel 72"x29"

To be used properly, this template must be opened in a vector based graphic program like Adobe Illustrator. 6'Throw Table Cover Template (100% Scale) DTC-6F DTC-6FOS DTC-6FKP DTC-6FKPR Imprint Area: 124"W x 82"H Notes: Keep all artwork away from the edge (reflected by the red dotted line) of the template Any artwork that is intended to run off the edge requires bleed past the edge (reflected by the blue dotted line) - Use ONLY Pantone Solid Coated colors

- Convert all text to outlines

Top Panel 72"x30"





/ To be used properly, this template must be opened in a vector based graphic program like Adobe Illustrator.

6' Portable Teardrop Banner Template (100% Scale) PTB-6 Imprint Area: 23.75" x 61.25"

Notes:

e S S

P

- Keep all artwork away from the edge (reflected by the red dotted line) of the template.
- Any artwork that is intended to run off the edge requires bleed past the edge (reflected by the blue dotted line).
- The Pole Sleeve is black by default. The background color(s)/image(s) can be used but will carry an additional charge
- and requires additional bleed (reflected by the orange dotted line).
- Use ONLY Pantone Solid Coated colors
- Convert all text to outlines

To be used properly, this template must be opened in a vector based graphic program like Adobe Illustrator.

7.75" x 16.5" Mini X-Banner Template (100% Scale) MXBS-2001T1R Imprint Area: 6" x 14.5"

Notes:

- Keep all artwork away from the edge
- (reflected by the red dotted line) of the template
- Use ONLY Pantone Solid Coated colors
- Convert all text to outlines

Lines in each corner indicate openings in the material to attach hardware



To be used properly, this template must be opened in a vector based graphic program like Adobe Illustrator.

7.75" x 16.5" Mini X-Banner Template (100% Scale) MXBS-2001T1R Imprint Area: 6" x 14.5"

Notes:

- Keep all artwork away from the edge
- (reflected by the red dotted line) of the template
- Use ONLY Pantone Solid Coated colors
- Convert all text to outlines

Lines in each corner indicate openings in the material to attach hardware



To be used properly, this template must be opened in a vector based graphic program like Adobe Illustrator.

Pipe and Drape Banner Template (100% Scale) BBPD-87 Imprint Area: 92" x 86"

Notes:

- Use ONLY Pantone Solid Coated colors
- Convert all text to outlines

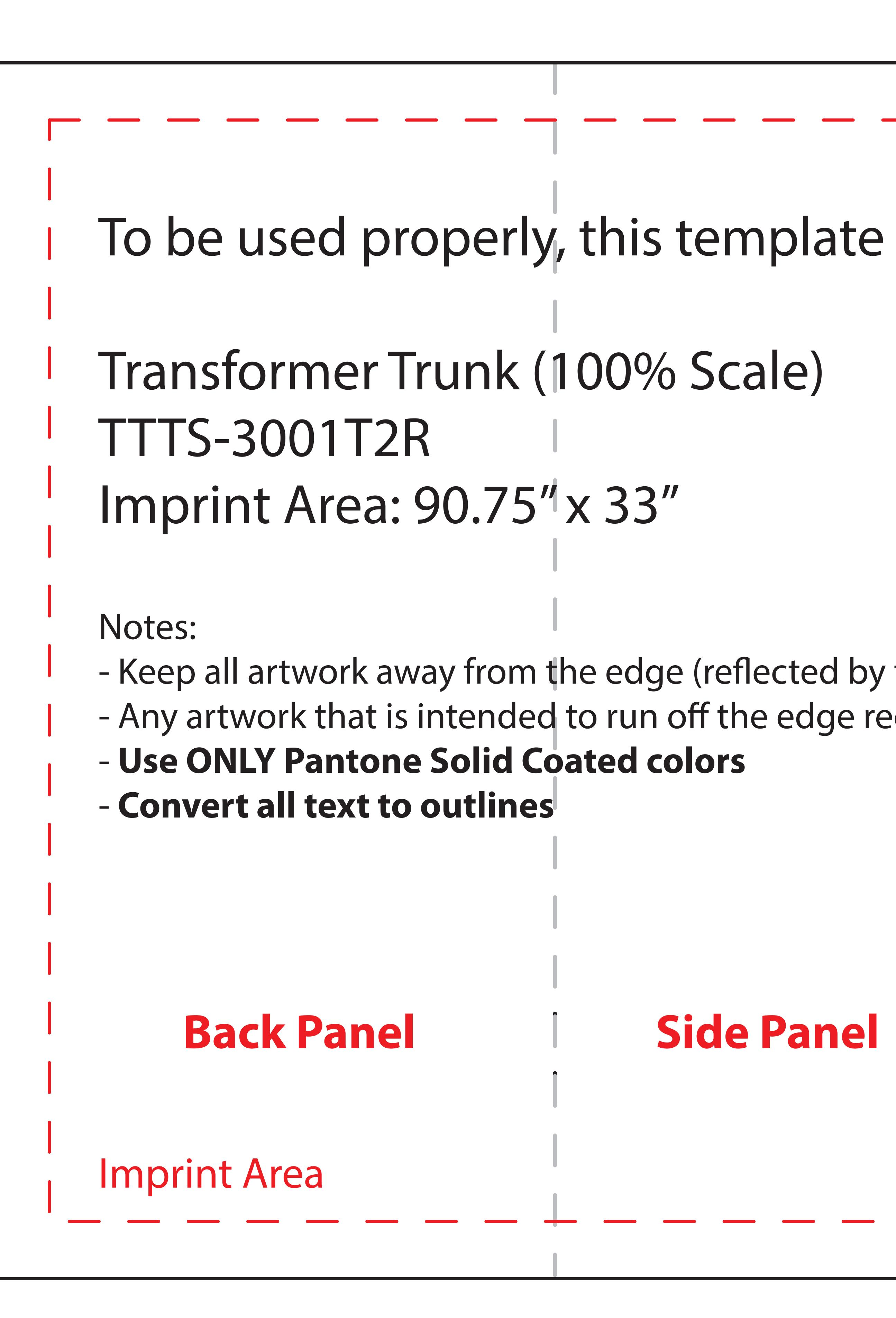
Imprint Area

Bleed Area



- Keep all artwork away from the edge (reflected by the red dotted line) of the template - Any artwork that is intended to run off the edge requires bleed past the edge (reflected by the blue dotted line)

7-27-20



Bleed Area

To be used properly, this template must be opened in a vector based graphic program like Adobe Illustrator.

- Keep all artwork away from the edge (reflected by the red dotted line) of the template. - Any artwork that is intended to run off the edge requires bleed past the edge (reflected by the blue dotted line).

Front Panel

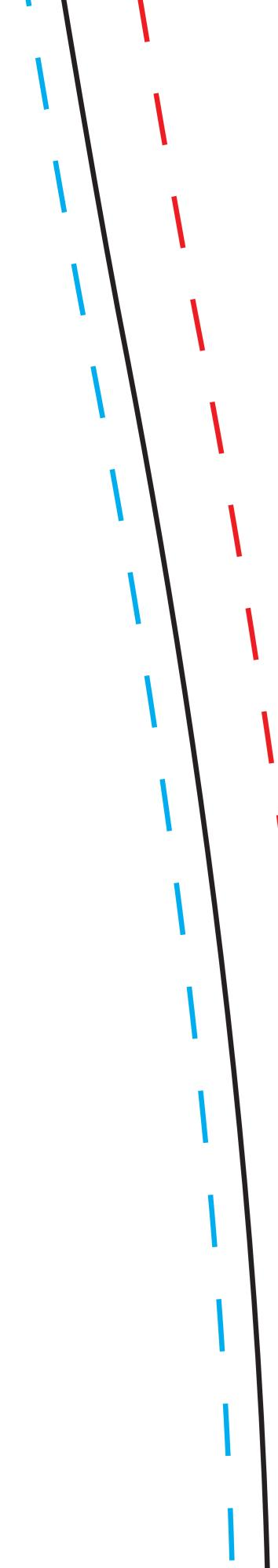
Side Panel





To be used properly, this template must be opened in a vector based graphic program like Adobe Illustrator.

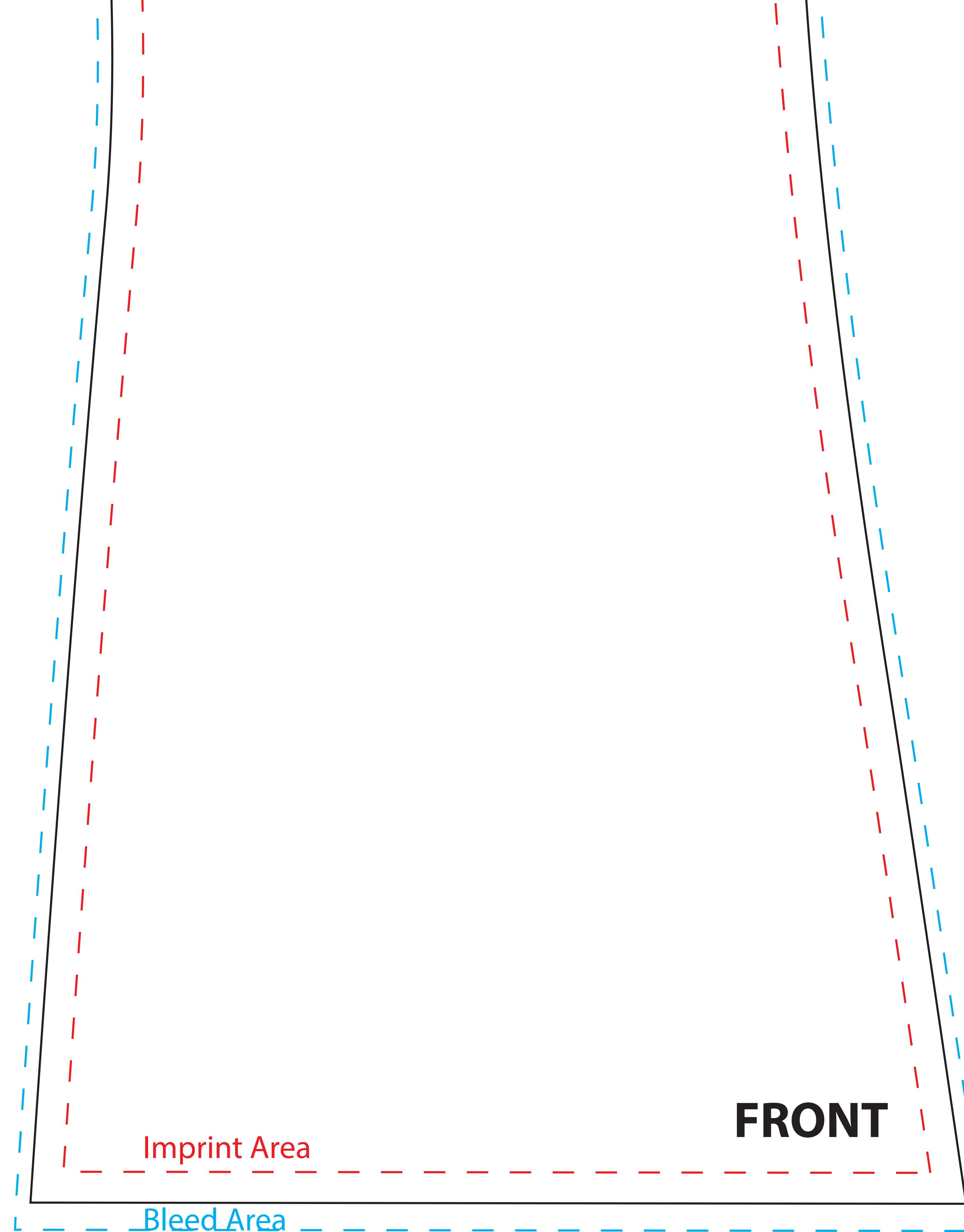
Tower Stand Pointed Curve Template (100% Scale)

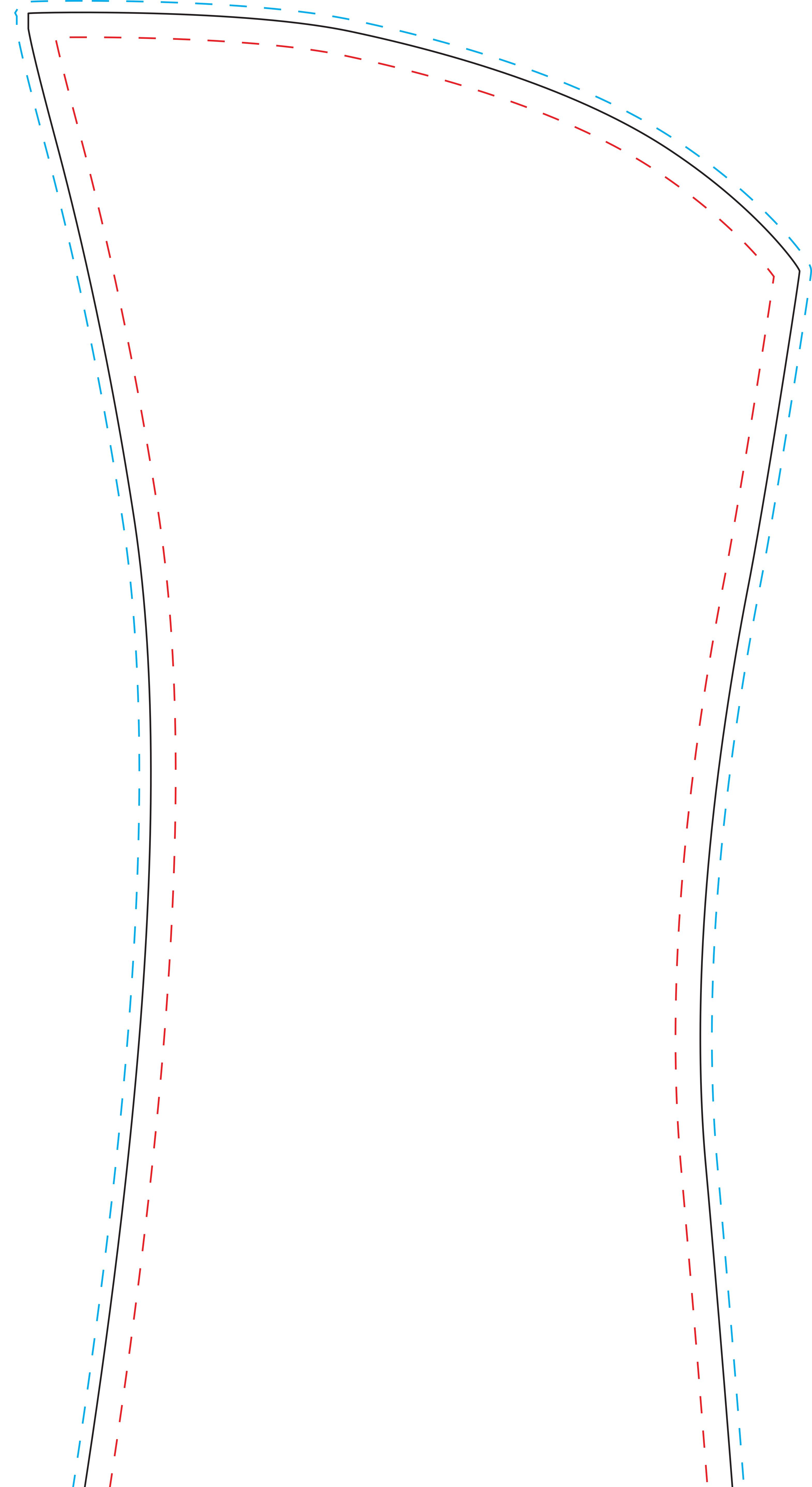


TSPC-7R Imprint Area: 29.5" x 76.5"

Notes:

- Keep all artwork away from the edge (reflected by the red dotted line) of the template.
- Any artwork that is intended to run off the edge requires bleed past the edge (reflected by the blue dotted line).
- Use ONLY Pantone Solid Coated colors
- Convert all text to outlines





BACK